






#DiscoverTelur

TLL331151 - WiFi Thermostat



Enjoy your smart life with Tellur

Create the perfect atmosphere in your home or office with the Wi-Fi Thermostat.



WiFi Thermostat

Having a 3.7" illuminated LCD display with clear icons, the thermostat is very easy to read and, thanks to the touch buttons, setting the temperature or programme is... well, no sweat whatsoever.

The Tellur Wi-Fi Smart Thermostat supports manual control or fully automatic use via smartphone app. Easily control and adjust the temperature of your home via the Tellur Smart App.

Characteristics

- Remote control via Tellur
 Smart app
- Voice control via Google Assistant and Amazon Alexa
- Fully customizable, supports automation and smart scenarios
- Child-lock, schedule, smart functions



Easy to install and use

With Tellur Smart App, Smart Life App, Tuya App (IOS & Android).

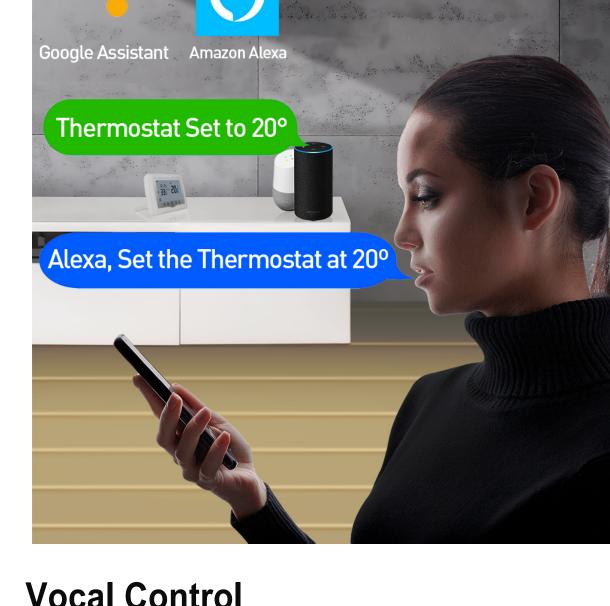
Independent use through internet, only with smartphone.

registered devices.

Works only with 2.4GHz wireless

No hub required. Supports up to 150

networks

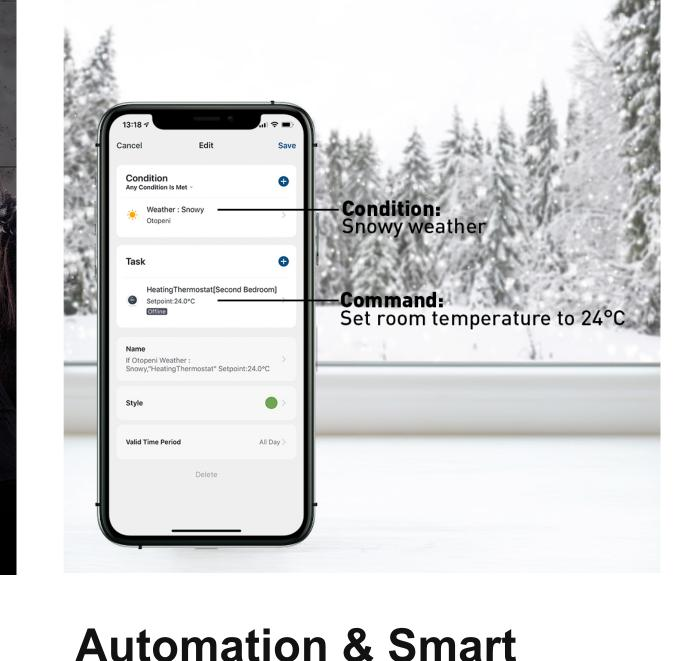


Vocal Control

Control your home's temperature from anywhere via Tellur Smart app – all you need is your smartphone and an active internet connection.

with Amazon's Alexa or Google Assistant and control it vocally.

At home, link your Wi-Fi Thermostat



ScenariosAn automation scenario enables your

WiFi Thermostat to execute a command automatically, based on specific conditions such as weather, sunset/sunrise, device state and many others.

For example, you can set your Wi-Fi

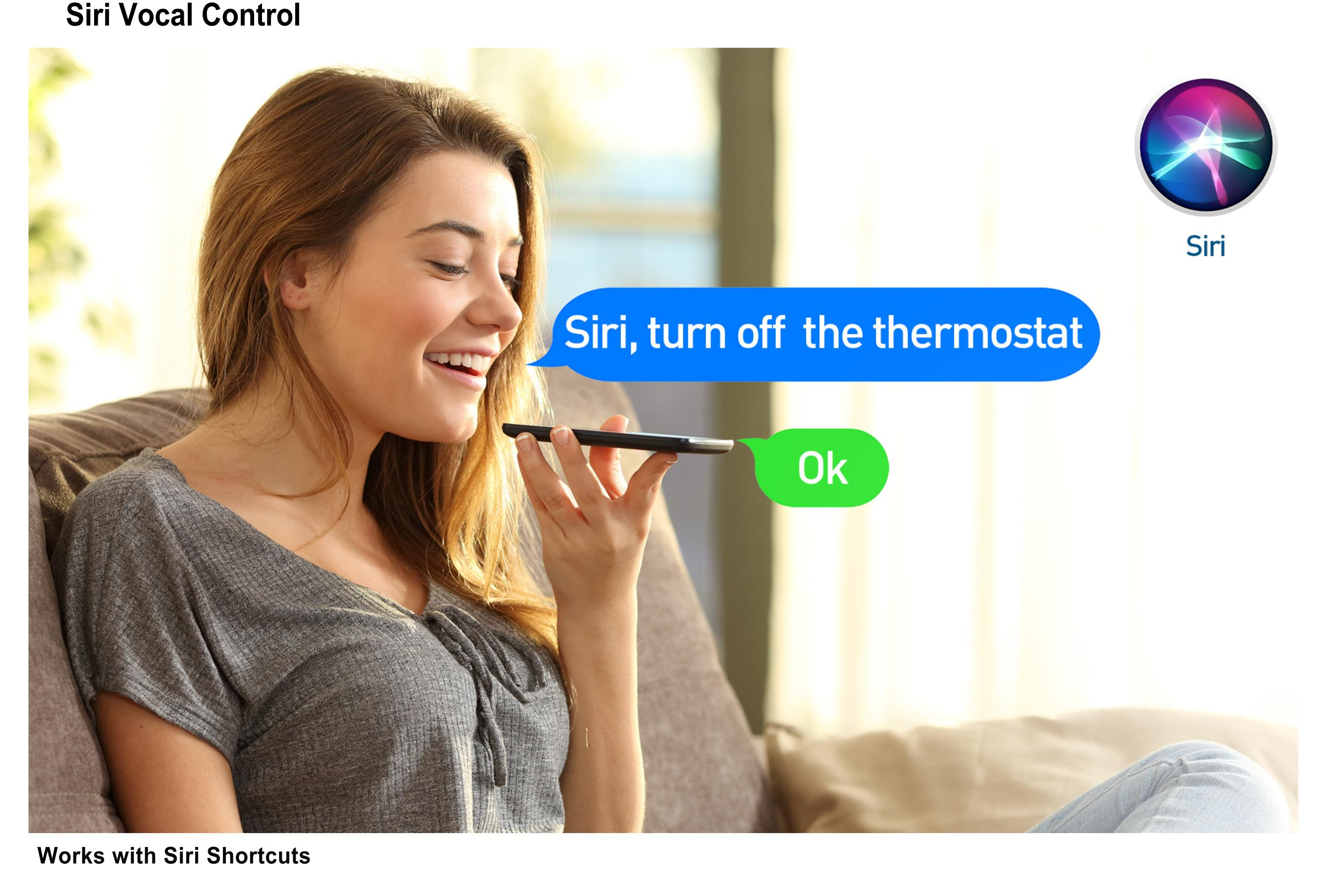
Thermostat to automatically increase room temperature when the weather outside is snowy.



Control from anywhere

the thermostat by App, warming up to a comfortable pre-set temperature to your house whenever you want, wherever you are!

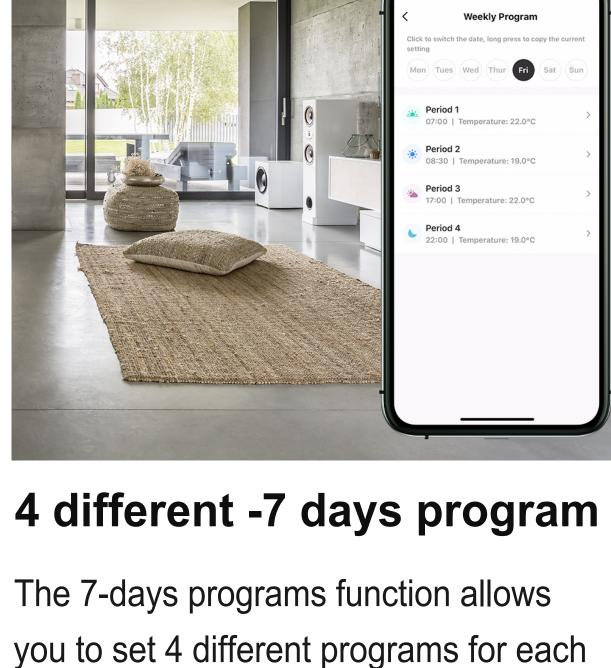
You can connect to Wi-Fi and control



Create smart scenario with "Tap-To-Run" function in "Tellur Smart" application Integrate your new function from "Tellur Smart" app by adding to Siri and rename "When I say" function

Start using your new function giving voice commands to turn on/off the connected device and automatically will execute commands based on your specifications.

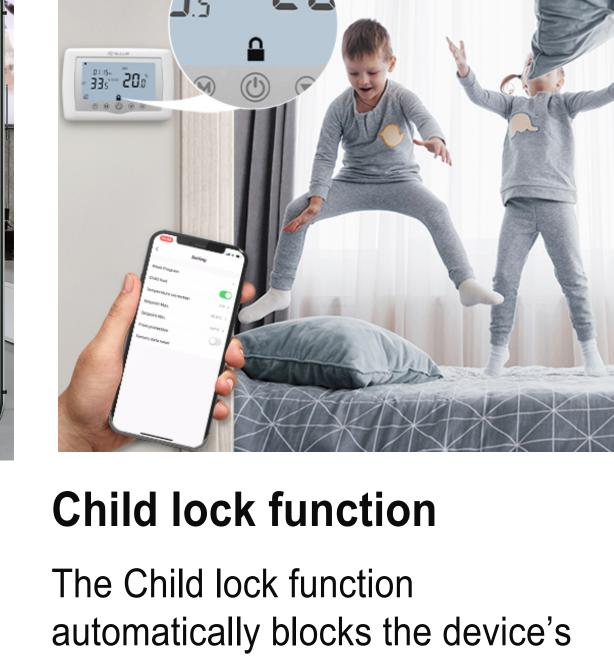
Frost



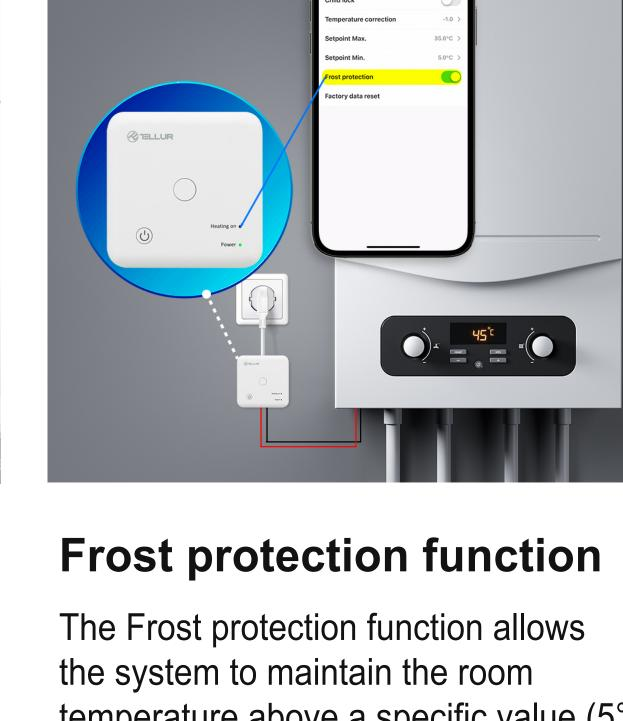
day of the week, with different

timeframes and temperatures for each program

Dimensions in mm

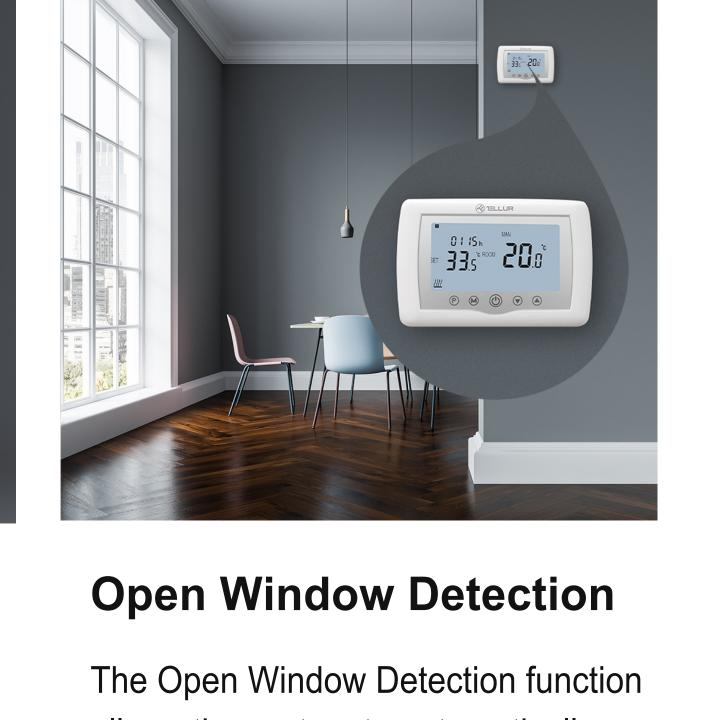


automatically blocks the device buttons to secure its settings.



Protection

temperature above a specific value (5° C default value)



allows the system to automatically stop the heating process when it detects a sudden drop of room

temperature (2°C in 15 minutes default value).

